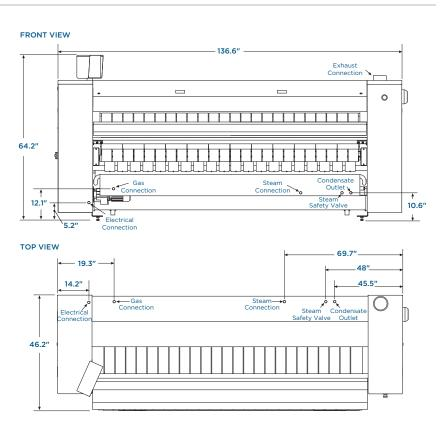
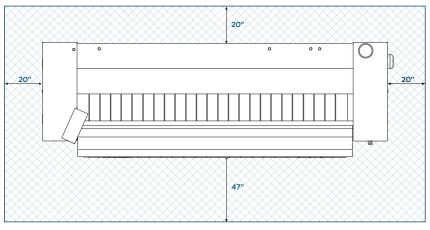
X20100 EXPRESS HEATED-ROLL IRONER

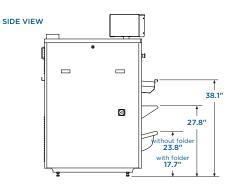
ARCHITECTURAL/MECHANICAL
PRODUCT SPECIFICATIONS

Cylinder Diameter inch	20.1
Usable Cylinder Width inch	99.6
Evaporation Capability <i>gal/h</i> Gas/Electric Steam	10.57 14.79
Ironing Speed ft/min	4-49
Net Weight <i>lbs</i> Gas/Electric without folder Steam without folder with folder	2788 3069 3031 3312
Crated Weight <i>Ibs</i> Gas/Electric without folder with folder Steam without folder with folder	3439 3775 3681 4017
Machine Width <i>inch</i>	136.6
Machine Depth <i>inch</i>	46.2
Machine Height <i>inch</i>	64.2
Feed Height inch	40.6
Shipping Dimensions (WxDxH) <i>inch</i> without folder with folder	142.1 x 45.5 x 71.9 142.1 x 50.6 x 71.9
Motor Power <i>Hp</i> Roller Motor Extraction Motor	0.40 0.74
Exhaust Diameter inch	5.1
Exhaust Air Flow <i>cfm</i> Gas Electric/Steam	564 634
Electric Heating <i>kW</i> 208/60/3 240/60/3	37.06 49.34
Gas Connection inch	3/4 NPT
Gas Heating <i>BTU/h</i> Natural Propane	208,823 201,999
Gas Consumption <i>cfm</i> Natural Propane	3.81 9.95
Gas Pressure Operating Manifold <i>inch wc</i> Natural Propane	7 11
Steam Connection inch	1
Steam Condensate Outlet inch	3/4 (19)
Steam Heating <i>BTU/h</i>	221,789
Steam Consumption <i>Ibs/h</i>	254
Steam Pressure <i>PSI</i>	116
Safety Valve Connection <i>inch</i>	1
Circuit Protection Amps	,
Gas/Steam 208-240/60/1 Electric 208/60/3 240/60/3	10 160 160
Full Load Amps	
Gas/Steam 208-240/60/1 Electric 208/60/3 240/60/3	6.1 109 125



AREA NEEDED FOR SERVICE





GIRBAU®

CONTINEN

* Specifications subject to change without notice or obligation. Contact Continental Girbau at (800) 256-1073 for dimensions not shown or for clarification.