# PC120 INDUSTRIAL IRONER | 1 ROLL - STEAM

12030 12033 12035



PRODUCTIVITY – Parameters of the PC 120 can be adjusted to achieve quality results with a variety of items; with speeds up to 164 ft/min.

# **PRODUCT** FEATURES

# QUALITY

 All elements that go to make up the flatwork ironers in the PC series are designed with quality in mind, including the geometry, a perfectly polished finish of the bed and the most advanced electronics results in superior ironing quality.

#### EFFICIENCY

 The combination of high productivity provided by the separate motors for each of the rolls, high heat transfer coefficient of the bed and the controllable ironing pressure translate into efficiency for your business.

#### ROBUSTNESS

• The extremely durable construction of the PC Series makes them highly resistant to mechanical stresses and thermal expansion.

#### MAINTENANCE

- The machine's optimum design cuts wear on consumables, such as the padding and reduces maintenance work.
- PC Series ironer components are highly accessible, making maintenance tasks easier and shortening work time.

#### HEAT CAPTURE TECHNOLOGY

 The thermal insulation in the covers (optional) enable you to save energy, take advantage of existing heat and achieve higher performance. At the same time, the laundry environment is more pleasant for operators because heat is captured within the ironer — improving operator productivity.

#### LONGER LIFE, BETTER RETURNS

 The long life cycle of PC Series ironers ensure uninterrupted working and a return on your investment. PC Series are backed by a 7/5/3-year manufacturer's warranty.

# INTELI CONCEPT

• Working with the controls of any of the flatwork ironers in the PC Series is extremely easy. A highly intuitive system of icons means any operator can understand quickly how the machine works.



### RIGID TECHNOLOGY

- The use of three-dimensional design and parametric simulation technology allows Girbau to offer a bed with a wide fluid passage and a capacity for transmitting heat to fabric that make it possible to iron at high speeds while assuring high quality.
- Equipped with a large ironing surface, even the bridge between the beds is heated to take maximum advantage of the surface area, achieving a better quality and a uniform temperature without causing damage to the linen.
- The S-COIL design assures uniform heating of the ironing surface.
- A pressure gradient with maximum concentration ensures high-quality ironing.
- The floating, self-aligning system enables the flatwork ironer to cope with the thermal expansion and mechanical stresses, while maintaining a constant pressure distribution over time.

## DIRECT TRANSMISSION

 The gear motors transmit power to each roll independently and are electronically controlled through latest-generation encoders and inverters that allow the roll speed and the relative speed between them to be adjusted.

## PLUG & PLAY; EASY INSTALLATION

- The design of PC Series provides easy delivery and installation.
- Start-up is agile, fast and simple, thereby reducing installation time.

# STEAM IRONER PROVIDES MAXIMUM EFFICIENCY

Optional temperature control to meet specific ironing requirements

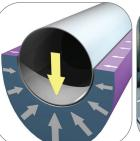
# Requires external heating system

# SUPPLIED GAS AND THERMAL OIL

- PC Series flatwork ironers are also available in supplied natural gas or thermal oil heated versions.
- The gas version delivers 93% efficiency.



RIGID TECHNOLOGY

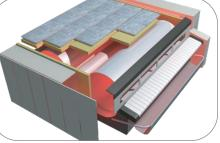


CONSTANT PRESSURE & UNIFORM TEMPERATURE





DIRECT TRANSMISSION



HEAT CAPTURE TECHNOLOGY (OPTIONAL)



# **PC120** INDUSTRIAL IRONER | 1 ROLL - STEAM

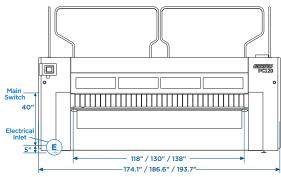
PRODUCT SPECS	PC12030	PC12033	PC12035
Number of Rolls	1		
Roll Diameter <i>inch</i>	48		
Cylinder Length inch	118	130	138
Ironing Speed ft/min	16 - 164		
Heating Surface sq ft	63.2	65.9	69.9
Maximum Heating Power <i>BTU/h</i>	791,617	870,096	921,278
Evaporation Capacity cfm	0.14	0.15	0.16
Steam Connection inch	2		
Steam Consumption <i>Ibs/h</i>	933	1,025	1,087
Steam Pressure <i>PSI</i>	116 - 174		
Condensate Return inch	1 <sup>1</sup> / <sub>2</sub>		
Number of Exhaust Connections	1		
Ironer Exhaust Diameter inch	10		
Ironer Exhaust Flow <i>cfm</i>	971		
Ironer Exhaust Back Pressure (max) inch wc	4		
Electrical Power (all motors) KVA	13.2		
Available Voltages, Wire Conductor, Amp Electric Electric	208-240/60/3, 3W + G, 63 440-480/60/3, 3W + G, 32		
Compressed Air Connection inch	1/2		
Compressed Air Flow cfm	6		
Compressed Air Pressure PSI	87 - 94		
Net Weight Total <i>Ib</i>	10,803	12,081	12,820
Net Weight First Roll <i>Ib</i>	10,803	12,081	12,820
Crated Weight Total <i>Ib</i>	12,721	14,132	14,870
Crated Weight First Roll <i>Ib</i>	12,721	14,132	14,870
Machine Width <i>inch</i>	174.1	186.6	193.7
Machine Depth <i>inch</i>	97.2 - 109.5*		
Machine Height <i>inch</i>	73.2 - 112.2**		
Crated Roll Width inch	181	201	201
Crated Roll Depth inch	88		

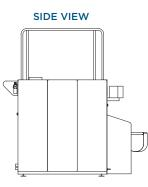
90.6

FRONT VIEW

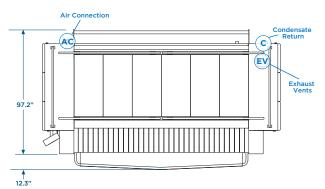
**ARCHITECTURAL/MECHANICAL** 

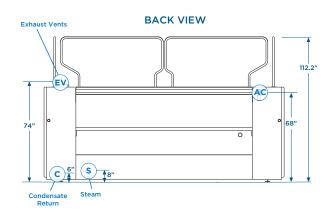
**PRODUCT SPECIFICATIONS** 





**TOP VIEW** 





Specifications subject to change without notice or obligation. Contact Girbau Industrial at (800) 256-1073 for dimensions not shown or for clarification.



Crated Roll Height inch

\* Depends on small piece tray.

\*\* Depends if handrail is used.