PC80 INDUSTRIAL IRONER | 1 ROLL - GAS











PRODUCTIVITY - Parameters of the PC80 can be adjusted to achieve quality results with a variety of items; with speeds up to 148 ft/min.



PRODUCT FEATURES

QUALITY

 All elements that go to make up the flatwork ironers in the PC series are designed with quality in mind, including the geometry, a perfectly polished finish of the bed and the most advanced electronics results in superior ironing quality.

EFFICIENCY

 The combination of high productivity, high heat transfer coefficient of the bed and the controllable ironing pressure translate into efficiency for your business.

ROBUSTNESS

• The extremely durable construction of the PC Series makes them highly resistant to mechanical stresses and thermal expansion.

MAINTENANCE

- The machine's optimum design cuts wear on consumables, such as the padding and reduces maintenance work.
- PC Series ironer components are highly accessible, making maintenance tasks easier and shortening work time.

HEAT CAPTURE TECHNOLOGY

 The thermal insulation in the covers (optional) enable you to save energy, take advantage of existing heat and achieve higher performance. At the same time, the laundry environment is more pleasant for operators because heat is captured within the ironer — improving operator productivity.

LONGER LIFE, BETTER RETURNS

 The long life cycle of PC Series ironers ensure uninterrupted working and a return on your investment. PC Series are backed by a 7/5/3-year manufacturer's warranty.

INTELI CONCEPT

• Working with the controls of any of the flatwork ironers in the PC Series is extremely easy. A highly intuitive system of icons means any operator can understand quickly how the machine works.

RIGID TECHNOLOGY

- The use of three-dimensional design and parametric simulation technology allows Girbau to offer a bed with a wide fluid passage and a capacity for transmitting heat to fabric that make it possible to iron at high speeds while assuring high quality.
- Equipped with a large ironing surface, even the bridge between the beds is heated to take maximum advantage of the surface area, achieving a better quality and a uniform temperature without causing damage to the linen.
- The S-COIL design assures uniform heating of the ironing surface.
- A pressure gradient with maximum concentration ensures high-quality ironing.
- The floating, self-aligning chest support system enables the flatwork ironer to cope with the thermal expansion and mechanical stresses, while maintaining a constant pressure distribution over time.

DIRECT TRANSMISSION

 The gear motor transmits power to the roll and is electronically controlled through latest-generation encoders and inverters that allow the roll speed to be adjusted.

PLUG & PLAY: EASY INSTALLATION

- The design of PC Series provides easy delivery and installation.
- Start-up is agile, fast and simple, thereby reducing installation time.

GAS IRONER PROVIDES MAXIMUM EFFICIENCY

- The 93% efficiency of the gas-fired heat exchanger in the PC Series is achieved thanks to the following:
 - A spacious combustion chamber: the flame never touches the pipes, to avoid cracking.
 - Multi-piping: the oil circulates through four sets of piping, achieving a higher heating surface area — improving efficiency.

SUPPLIED STEAM AND THERMAL OIL

- PC Series flatwork ironers are also available in supplied steam or thermal oil heated versions.
- The steam version features temperature control (optional) so that it can be set depending on the type of linen to be ironed.



RIGID TECHNOLOGY



CONSTANT PRESSURE & UNIFORM TEMPERATURE



DIRECT TRANSMISSION

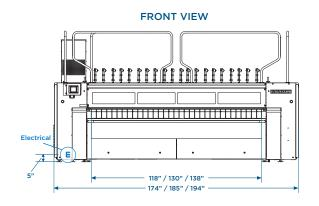



HIGHLY EFFICIENT

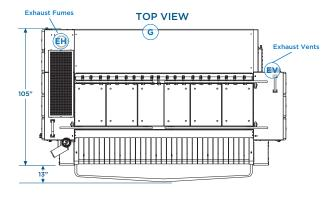


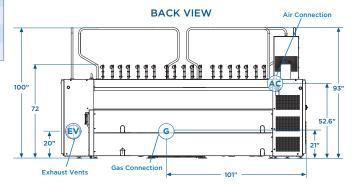
INDUSTRIAL IRONER | 1 ROLL - GAS

PRODUCT SPECS	PC8030	PC8033	PC8035
Number of Rolls	1		
Roll Diameter inch	32		
Cylinder Length inch	118	130	138
Ironing Speed ft/min	16 - 148		
Heating Surface sq ft	39.9	43.9	46.6
Maximum Heating Power BTU/h	580,064		
Evaporation Capacity cfm	0.11		
Gas Connection (natural gas) inch	3/4 NPT		
Gas Pressure (natural gas) inch wc	40.9 - 120		
Gas Flow (natural gas) cfm	10.6		
Gas Connection (LP gas) inch	3/4 NPT		
Gas Pressure (LP gas) inch	40.9 wc		
Gas Flow (LP gas) <i>lbs/h</i>	29		
Number of Exhaust Connections	2		
Ironer Exhaust Diameter inch	10		
Ironer Exhaust Flow cfm	636		
Ironer Exhaust Back Pressure (max) inch wc	4		
Burner Exhaust Diameter inch	8		
Burner Exhaust Flow cfm	262		
Burner Exhaust Back Pressure (max) inch wc	-0.02		
Electrical Power (all motors) kVA	12.05		
Available Voltages, Wire Conductor, Amp Electric Electric	208-240/60/3, 3W + G, 63 440-480/60/3, 3W + G, 32		
Compressed Air Connection inch	1/2		
Compressed Air Flow cfm	3.4		
Compressed Air Pressure PSI	87-94		
Net Weight <i>lb</i>	7,529	8,091	8,466
Crated Weight <i>lb</i>	9,641	10,300	10,675
Machine Width <i>inch</i>	174	185	194
Machine Depth <i>inch</i>	105 - 118*		
Machine Height <i>inch</i>	93 - 100*		
Crated Roll Width inch	181	201	201
Crated Roll Depth inch	88.2		
Crated Roll Height inch	87.8		









Specifications subject to change without notice or obligation. Contact Girbau Industrial at (800) 256-1073 for dimensions not shown or for clarification.



^{*} Depends on small piece tray and/or handrail.